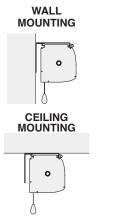
from 300 cm. to 400 cm. wide





False ceiling trim kit (optional - for details see p. 48)

HOUSING DIMENSIONS





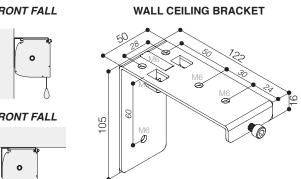
The MAJOR TENSIONED is also a motorized screen but

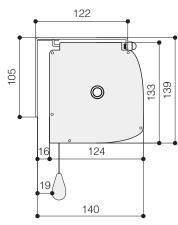
it has a peculiar tensioning system on each side which

assures the best possible surface flatness where the

Available in 4:3, 16:9 and 16:10 ratios or bespoke sizes.

projection screen needs to be with the finest quality.





TECHNICAL SPECIFICATIONS

- Silent motor system provides a smooth and quiet operation

10 Nm · Power: · Speed: 17 rpm

230V / 50 Hz · Power supply:

♦ Nm 9 Rpm 26 · Consumption: 156 W Faster and · Certification: IMQ quiet motor (optional)

- Totally manufactured from aluminium

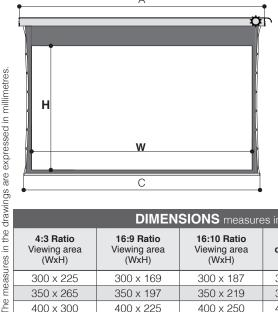
- Housing dimensions: 124x133 mm. (DxH)

Housing painted with white epoxy powders (RAL 9010)
Power cable located at the **right** side of the screen housing seen from the front

- Flame-retardant projection surfaces - classification M1, M2 and B1

- Black side borders of 5 cm. (in the narrowest point), black bottom border of 5 cm., black top drop of 30 cm. and black dowel bar: height 35 mm. depth 20 mm.

- Hour-shape glass tensioning system to provide perfect flatness









motor



Interface switch 12 volt



INCLUDED

OPTIONAL pag 62-63

DIMENSIONS measures in cm						
4:3 Ratio Viewing area (WxH)	16:9 Ratio Viewing area (WxH)	16:10 Ratio Viewing area (WxH)	Overall dimensions A - C	Approx. net weight (Kg)		
300 x 225	300 x 169	300 x 187 340 - 334		31		
350 x 265	350 x 197	350 x 219	390 - 384	36		
400 x 300	400 x 225	400 x 250	440 - 434	40		

PROJECTION CLOTHS					
Front projection surfaces	Gain		Gain		
Matte White	1.2	Cinesound*	0.7		
Lumi Grey	0.8	Bright Contrast 3D*	1.4		
Microperforated	1.1	Ultra HD	1.2		
Lumi Grey Microperforated	0.8	*1 (

*Limited in height

